


Displacement Tracking Matrix - Nigeria Emergency Tracking Tool (ETT) - Quarterly (July - September 2019)

DTM Emergency Tracking Tool (ETT) is deployed to track and provide up-to-date information on sudden displacement and other population movements

MOVEMENTS



Arrivals 19,173 individuals

Departures 19,159 individuals

NEW ARRIVALS SCREENING BY NUTRITION PARTNERS



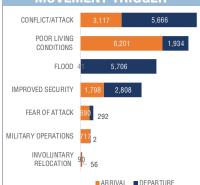
1,967

children (6 - 59 months) screen for malnutrition

MUAC category of screened children

Green: 1,698 Yellow: 207 Red: 62

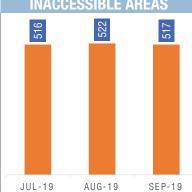
NUMBER OF INDIVIDUALS BY MOVEMENT TRIGGER



NUMBER OF ARRIVALS AND DEPARTURES BY MONTH

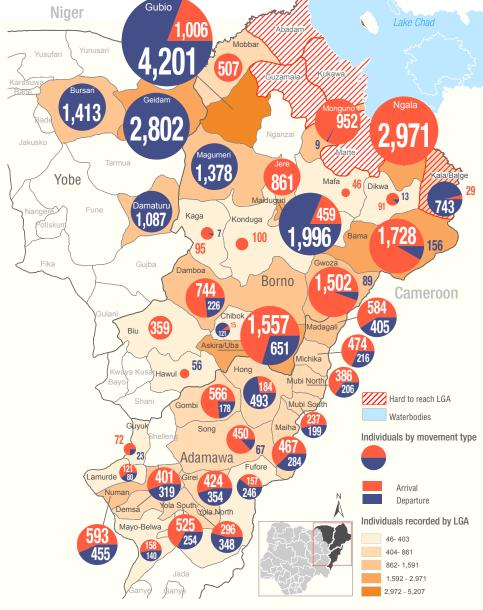


NUMBER OF ARRIVALS FROM INACCESSIBLE AREAS

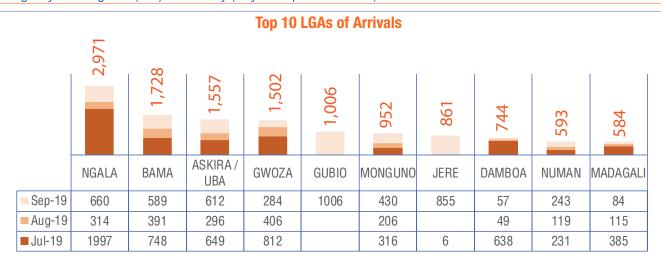


During the period of July - September 2019, a total of 38,332 movements were recorded, composed of 19,173 arrivals and 19,159 departures. Arrivals were recorded at locations in Askira/Uba, Bama, Biu, Chibok, Damboa, Dikwa, Gubio, Gwoza, Hawul, Jere, Kaga, Kala/Balge, Konduga, Mafa, Maiduguri M. C, Mobbar, Monguno and Ngala LGAs of Borno state. Arrivals were also recorded in Demsa, Fufore, Girei, Gombi, Guyuk, Hong, Lamurde, Madagali, Maiha, Mayo-Belwa, Michika, Mubi North, Mubi South, Numan, Song, Yola North and Yola South LGAs of Adamawa state. Departures were recorded in Askira/Uba, Bama, Chibok, Damboa, Dikwa, Gubio, Gwoza, Kaga, Kala/Balge, Magumeri, Maiduguri and Monguno LGAs of Borno state, locations in Demsa, Fufore, Girei, Gombi, Guyuk, Hong, Lamurde, Madagali, Maiha, Mayo-Belwa, Michika, Mubi North, Mubi South, Numan, Song, Yola North and Yola South LGAs of Adamawa state and locations in Bursari, Damaturu and Geidam Local Government Areas (LGAs) of Yobe state.

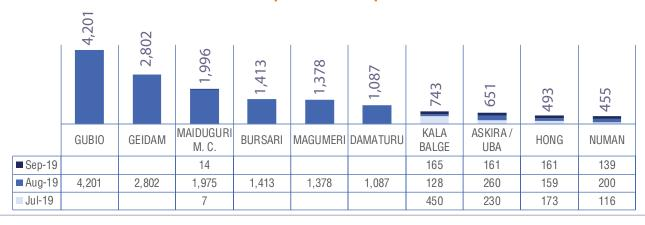
ETT assessments identified the following movement triggers: voluntary relocation (24%), conflict/attack (23%), poor living conditions (21%), Flood (15%), improved security (12%), fear of attack (3%), military operations (2%) and involuntary relocation (0.4%).



The depiction and use of boundaries, geographic names, and related data shown on maps and included in this report are not warranted to be error free nor do they imply judgment on the legal status of any territory, or any endorsement or acceptance of such boundaries by IOM.



Top 10 LGAs of Departures



Cross-border Movements

7

3,494 cross-border movements were recorded



72% arrived from Cameroon



15% arrived from Niger



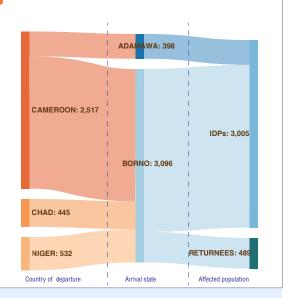
13% arrived from Chad



86% returned as IDPs



14% returned to their original abodes



Emergency Tracking Tool Reports Released within July to September 2019

Report 126 (1 - 7 July 2019)

Report 131 (5 - 11 August 2019)

Report 136 (9 - 15 September 2019)

Report 127 (8 - 14 July 2019)

Report 132 (12 - 18 August 2019)

Report 137 (16 - 22 September 2019)

Report 128 (15 - 21 July 2019)

Report 133 (19 - 25 August 2019)

Report 138 (23 - 29 September 2019)

Report 129 (22 - 28 July 2019)

Report 134 (26 August - 1 September 2019)

Report 130 (29 July - 4 August 2019)

Report 135 (2 - 8 September 2019)









