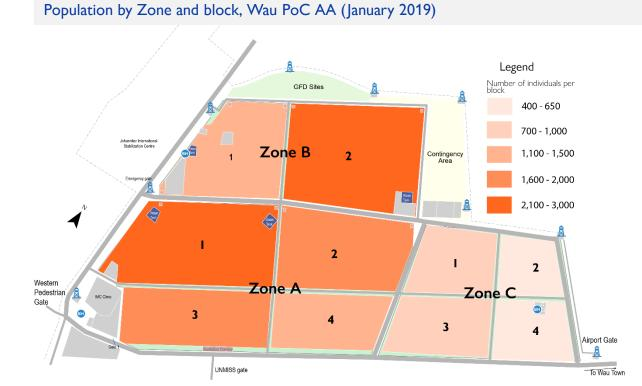


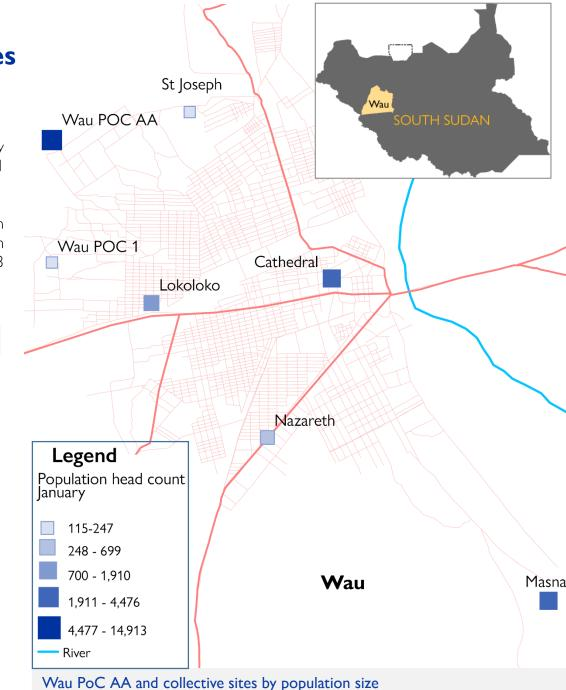
## HEADCOUNT Wau PoC sites & collective centres

Data collection January 2019

Wau Town features two PoC sites and five collective centres in which IOM-DTM conducts monthly headcounts to monitor changing population dynamics and displacement trends. These include: Wau PoC 1 and Wau PoC AA sites, as well as Cathedral, Nazareth, St. Joseph, Lokoloko and Masna collective centres.

Throughout 2018, a steady decline in the Wau PoC AA site population could be observed. Between January 2018 and January 2019, Wau PoC AA decreased by 40 per cent of its population- a reduction of 10,116 individuals. The population of Wau PoC AA decreased by 359 individuals since December 2018 and stands at 14,913 individuals in January 2019.







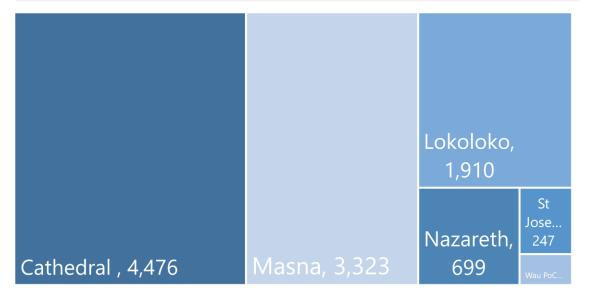
## HEADCOUNT Wau PoC sites & collective centres

Data collection January 2019

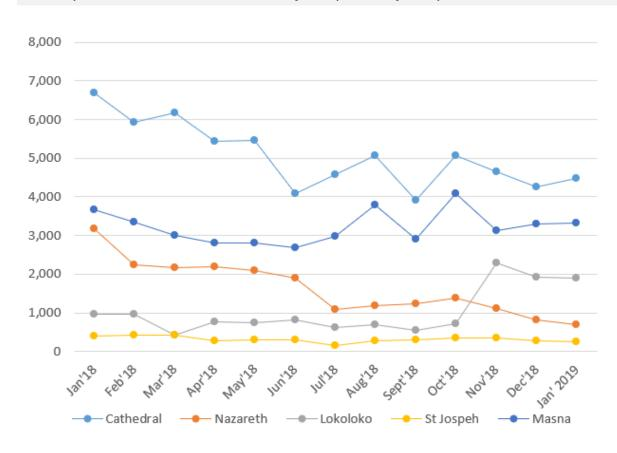
Wau collective centres population figures in January 2019 documented a net increase of 70 individuals since December 2018. Per location, population figures and dynamics were:

- **4.476 individuals 1 216 increase** from Dec'18 Cathedral
- **3.323 individuals 1 31 increase** from Dec'18 Masna
- **1.910** individuals  $\downarrow$  28 decrease from Dec'18 Lokoloko
- Nazareth 699 individuals ↓ 121 decrease from Dec'18
- 247 individuals  $\downarrow$  28 decrease from Dec'18 • St. Joseph

Population in Collective Centres and Wau PoC 1 (Jan '19)



## Monthly trend in Wau collective centres, January 2018 – January 2019



For further information, contact southsudandtm@iom.int & visit https://displacement.iom.int/south-sudan.

## DTM IS SUPPORTED BY

from the British peop



European Unior

Humanitarian Aid

Schweizerische Eidgenossenschaft Confédération suisse Confederazione Svizzera Confederaziun svizra



and Cooperation SDC

Swiss Agency for Development