

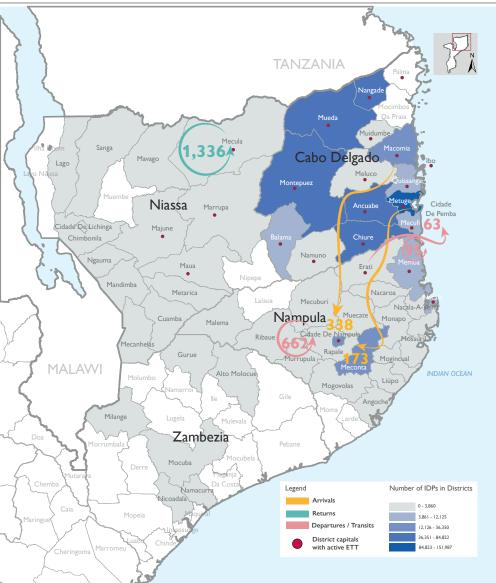
DISPLACEMENT TRACKING MATRIX - Mozambique EMERGENCY TRACKING TOOL (ETT) - Nampula and Niassa Province



DTM Emergency Tracking Tool (ETT) is deployed to track and provide up-to-date information on sudden displacement and other population movements

ETT Report: No. 150/ 1 February - 29 March 2022

During the reporting period (1st February - 29 March 2022), a total of 104 movements were recorded - 53 arrivals (995 individuals). 32 departures (893 individuals) and 19 returns (1,453 individuals). The largest individuals arrivals was recorded in Cidade de Nampula (922 individuals). The largest departure was recorded in Cidade de Nampula (686 individuals). Only 47 per cent of the movements that the displaced had been displaced only once before this last movement and 53 per cent of reported IDPs had been displaced more than once prior to to this latest



KEY FIGURES

3,341

PEOPLE ON THE MOVE **DURING THE** REPORTING PERIOD

1,453

OF THE TOTAL IDPs INTEND TO RETURN TO THEIR PLACE OF ORIGIN

55%

OF THE IDPs **REPORTED** ARE CHILDREN

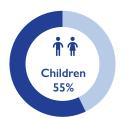
12%

OF THE REPORTED IDPs ARE LIVING WITH THE HOST COMMUNITY

75 **ELDERLY WERE** REPORTED. REPRESENTING THE LARGEST **VULNERABLE GROUP** **DEMOGRAPHICS**







MAIN REPORTED NEEDS







MAIN DISTRICTS OF ORIGIN (for arrivals)





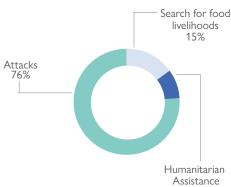


MEANS OF DISPLACEMENT

61% Bus Others

TRIGGERS OF MOVEMENT (for all arrival, return, departures

and transit movemnts)

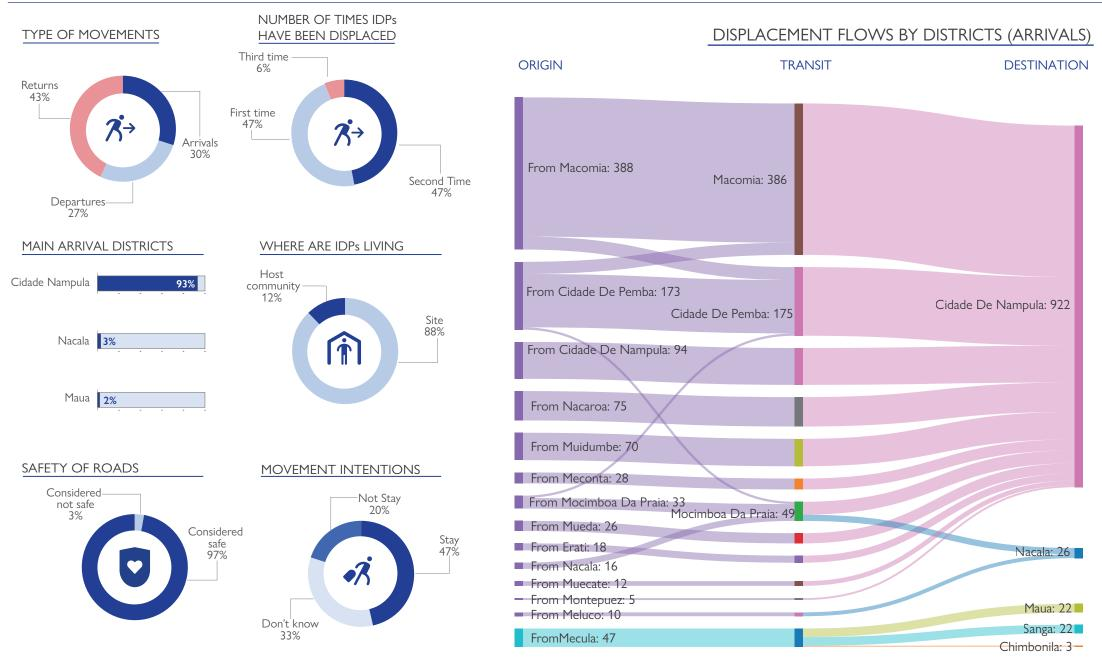


The depiction and use of boundaries, geographic names, and related data shown on maps and included in this report are not warranted to be error free nor do they imply judgment on the legal status of any territory, endorsement or acceptance of such boundaries by IOM.

When quoting, paraphrasing, or in any other way using the information mentioned in this report, the source needs to be stated appropriately as follows: : "The International Organization for Migration March, 2021, Displacement Tracking Matrix"





















ABOUT THE EMERGENCY TRACKING TOOL (ETT)

Due to the volume and fluidity of population movements in Cabo Delgado, IOM's Displacement Tracking Matrix (DTM) rolled out its Emergency Tracking Tool (ETT) methodology in key areas presenting rapid and important movements of populations, in order to ensure the tracking of population on the move and to identify areas of displacement and settlements, and support the identification of critical needs. Mapping displacement trends on a weekly basis complements the information obtained through other activities of the DTM data collection in the country.

The objective of the Emergency Tracking Tool (ETT) is to collect information on large and sudden population movements. Findings from the Emergency Tracking tool aim to provide support to the Government and the humanitarian community by disseminating data on IDPs for effective humanitarian response planning amongst affected populations.

VULNERABILITIES BY LOCALITY (ARRIVALS)

District/Locality:	Total number of Individuals	Pregnant women	Ederly
Cidade De Nampula	922	6	21
Bombeiros	4	-	-
Militar	63	-	2
Muahivir	330	2	3
Muatala	191	4	5
Muhala	8	-	-
Murrapaniua	6	-	-
Mutauanha	9	-	-
Mutava Rex	14	-	-
Namicopo	223	-	7
Namiepe	6	-	-
Namutequeliua	44	-	3
Napala	8	-	-
Natikir	16	-	-
Nacala	26	-	-
Minhoene	16	-	-
Nacala	10	-	-
Sanga	22	-	-
Maua	22	-	-
Maua	22	-	-
Maua	22	-	-
Chimbonila	3	-	-
Chimbunila	3	-	-
Grand Total	995	6	22









