# **DISPLACEMENT TRACKING MATRIX (DTM)**

**CHAD – LOGONE ORIENTAL AND MOYEN-CHARI PROVINCES** 

**DASHBOARD #2** 

Data collection: October - November 2019 Publication Date: November 2019 | Round 2

### **Overview of Returns from Central African Republic**



77,650 Individuals 17,413 Households



88 Locations assessed

17 Sites, 70 host communities and I public



98% of households 5% Elderly have children



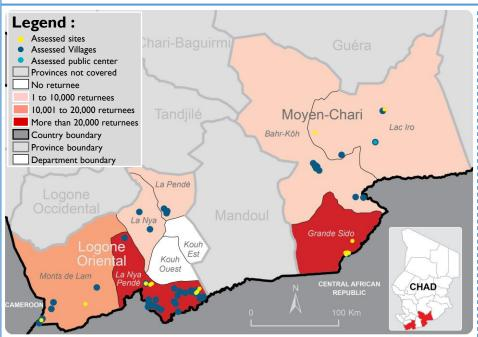
(over 60 years old)





Demographic data were collected at the household level through a demographic calculator with a sample of 709 households

**Demographic profile** 



This map is for illustrative purposes only. Representations and the use of boundaries and geographical names on this map may include errors and do not imply judgment of the legal status of a territory, nor official recognition or acceptance of these boundaries by IOM.

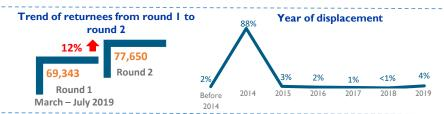
LOGONE ORIENTAL	
Department	Number of returnees
La Nya	690
La Pendé	759
Monts de Lam	10,656
La Nya Pendé	21,712
Total	33,817

MOYEN-CHARI	
Department	Number of returnees
Lac Iro	3,708
Bahr-Kôh	5,471
Grande Sido	34,654
Total	43,833

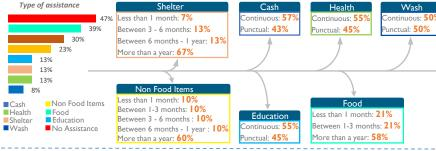
#### Context and methodology

Ever since the start of the Central African crisis in 2013, Chadian nationals have been fleeing the Central African Republic to return to Chad, and in particular to the country's southern provinces (Moyen-Chari, Mandoul, Logone Oriental and Logone Occidental). IOM is implementing the Displacement Tracking Matrix (DTM) in the Moyen-Chari and Logone Oriental provinces to gain a better understanding of the number and needs of returnees living in the

province. Data is collected from key informants in sites and villages hosting returnees. This dashboard presents the findings of assessments carried out in October and November 2019 in 88 locations. A total of 77,650 returnees in 17.413 households were identified. Results show that most of returnees (61%) live in displacement sites. The sites of Maingama, Danamadja, Sido Est et Kobiteye being the largest ones.



#### Period of the last humanitarian assistance received in assessed locations



#### Location type

61% of returnees live in sites **39%** of returnees live in host communities

<1% of returnees live in public center

## **Shelter type**







**INTERNATIONAL ORGANIZATION FOR MIGRATION (IOM)** 

Contact: dtmtchad@iom.int- https://displacement.iom.int/chad When quoting paraphrasing or in any way using the information mentioned in this report the source needs to be stated

appropriately as follows: "Source: International Organization for Migration (IOM) [Month Year] Displacement Tracking Matrix (DTM)"



