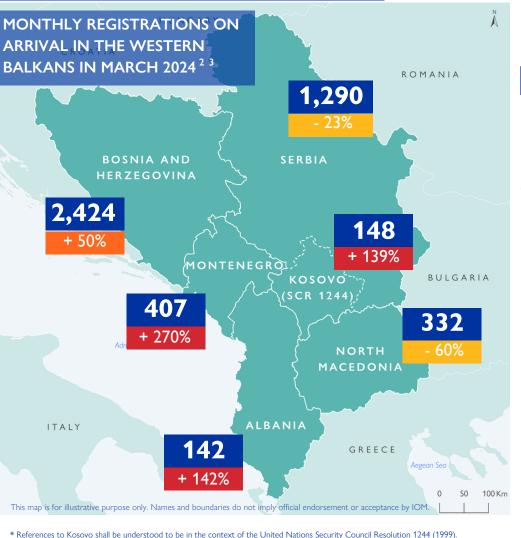
## MIXED MIGRATORY FLOWS IN THE WESTERN BALKANS

## **MARCH 2024**

### REGISTRATIONS ON ARRIVAL



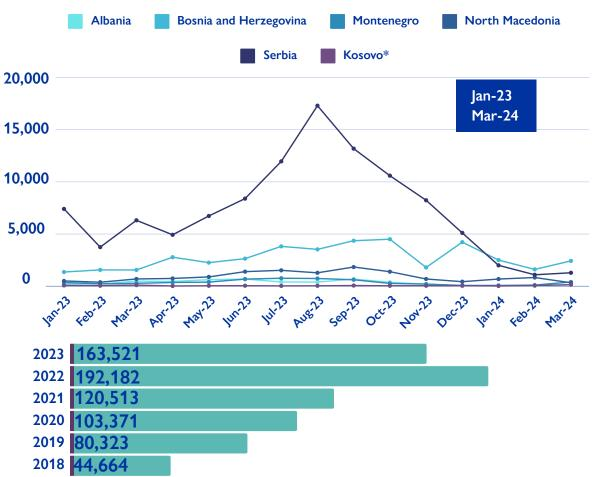
4,743

**REGISTRATIONS ON ARRIVAL IN MARCH 2024**  +8.6%

**COMPARED TO FEBRUARY 2024**  15,246

**TOTAL REGISTRATIONS ON ARRIVAL IN 2024** 

#### MONTHLY REGISTRATIONS ON ARRIVAL IN THE WESTERN BALKANS



<sup>1 &</sup>quot;Registrations on arrival" refer to any interception and/or registration by an official authority of an irregular entry at the border, by sea, in airports, or on the territory.

<sup>2</sup> The data displayed in this brief is non-final and subject to consolidation. Please check the website below for more information: Europe Arrivals | Displacement Tracking Matrix (iom.int)

<sup>3</sup> Monthly data on arrivals is compared with previous month (February 2024) to show increase or decrease in arrivals.

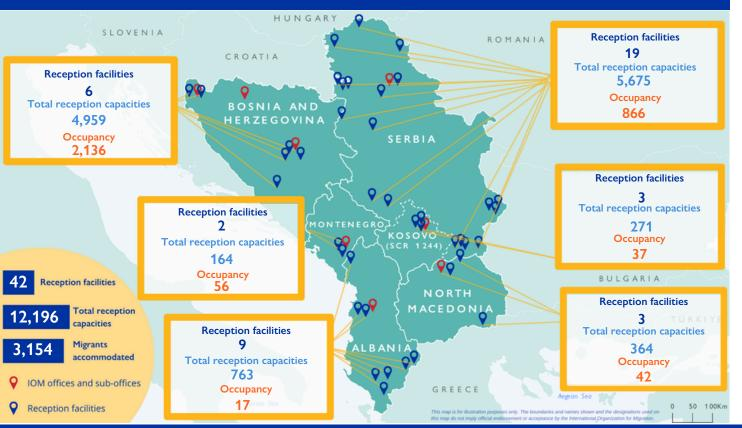


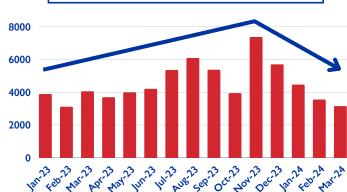
# MIXED MIGRATORY FLOWS IN THE WESTERN BALKANS MARCH 2024

#### TOP 3 NATIONALITIES ON ARRIVAL IN MARCH 2024 4 5

Albania	Syrian Arab Republic (29%)	↓ -2%	Nepal (13%)	Egypt (13%)
Bosnia and Herzegovina	Syrian Arab Republic (44%)	<b>↑ +8%</b>	Afghanistan (12%)	Morocco (9%)
Montenegro	Syrian Arab Republic (32%)	<b>†+17%</b>	Afghanistan (23%)	Pakistan (12%)
North Macedonia	Syrian Arab Republic (52%)	↓ -27%	Democratic Republic of the Congo (9%) ↑ +8%	Morocco (8%)
Kosovo*	Syrian Arab Republic (64%)	<b>↑+41%</b>	Morocco (9%) <b>1-22%</b>	Algeria (7%)

#### MIGRANT RECEPTION FACILITIES - SNAPSHOT MARCH 2024 6





TRENDS IN FACILITIES' OCCUPANCY

<sup>4</sup> Data on nationalities on arrivals to Serbia is not available.

<sup>5</sup> Percentage increases or decreases refer to the changes in the percentage share of nationalities, and not in total numbers, for previous reporiting month, February 2024.

<sup>6</sup> The data for Albania refer to the cumulative number of migrants registered in the existing structures in March as recorded by the Border and Migration Department within the Border Police of Albania.

<sup>7</sup> Based on the latest available data in March 2024.

<sup>\*\*</sup> No registrations were recorded in the previous month

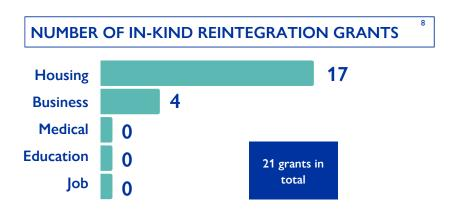


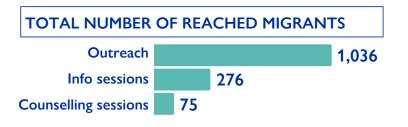
#### **VOLUNTARY RETURNS AND REINTEGRATION**

#### ASSISTED VOLUNTARY RETURNS FROM THE WESTERN BALKANS IN 2024

	Albania	Bosnia and Herzegovina	Montenegro	North Macedonia	Serbia	Kosovo*	Total
Total returns in 2024	2	52	18	0	25	2	99
Total returns 2016 - 2023	18	1,420	124	115	1,204	45	2,926







8 The total number of reintegration grants does not reflect the total number of grants per category as one reintegration package can include different categories.

#### IOM activities funded by:









